

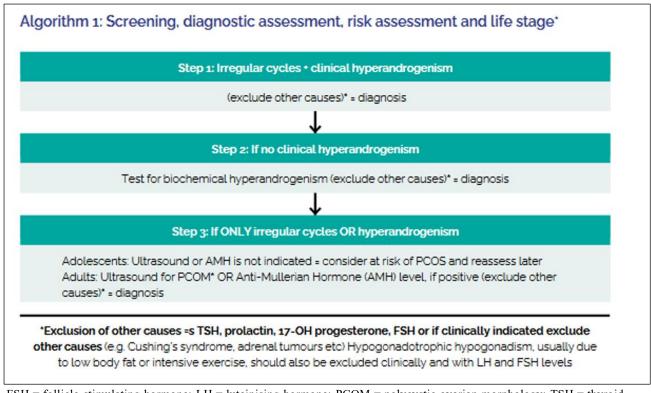
## **Supporting Information**

## **Supplementary figures**

This appendix was part of the submitted manuscript and has been peer reviewed. It is posted as supplied by the authors.

Appendix to: Teede HJ, Mousa A, Tay CT, et al. Summary of the 2023 international evidence-based guideline for the assessment and management of polycystic ovary syndrome: an Australian perspective. *Med J Aust* 2024; doi: 10.5694/mja2.52432.

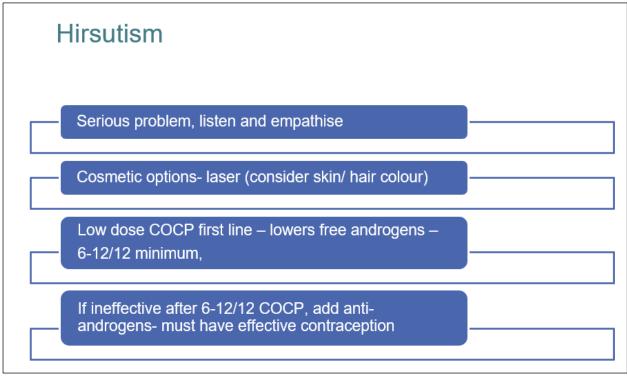
Figure 1: Diagnosis algorithm for polycystic ovary syndrome (PCOS) from the internationally endorsed evidence-based guideline criteria, built on the original consensus-based Rotterdam criteria (reproduced with permission with copyright to Monash University)



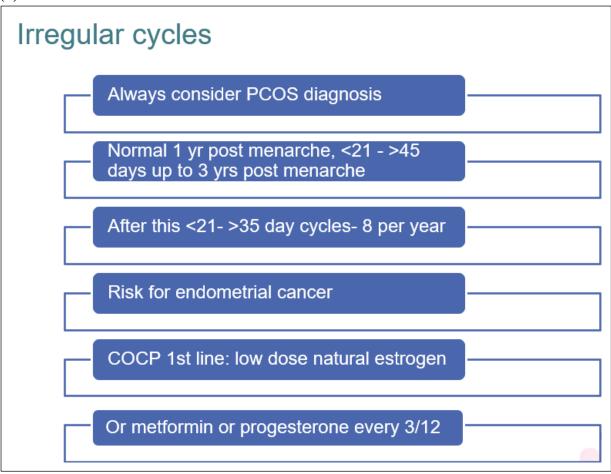
FSH = follicle-stimulating hormone; LH = luteinising hormone; PCOM = polycystic ovarian morphology; TSH = thyroid-stimulating hormone.

Figure 2: Management algorithm for patients presenting with (A) hirsutism, (B) irregular cycles or (C) cardiometabolic features (reproduced with permission with copyright to Monash University)

(A):



COCP = combined oral contraceptive pill.



COCP = combined oral contraceptive pill; PCOS = polycystic ovary syndrome.

(C):

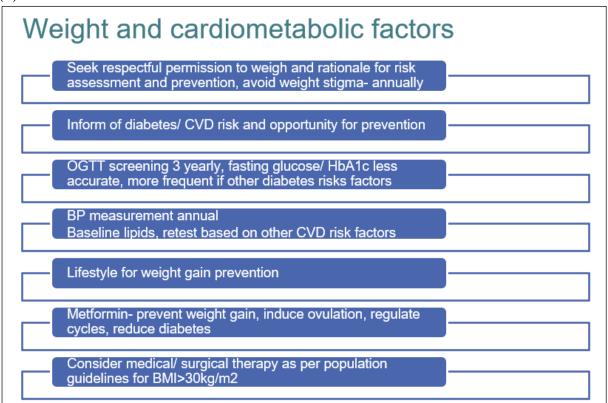
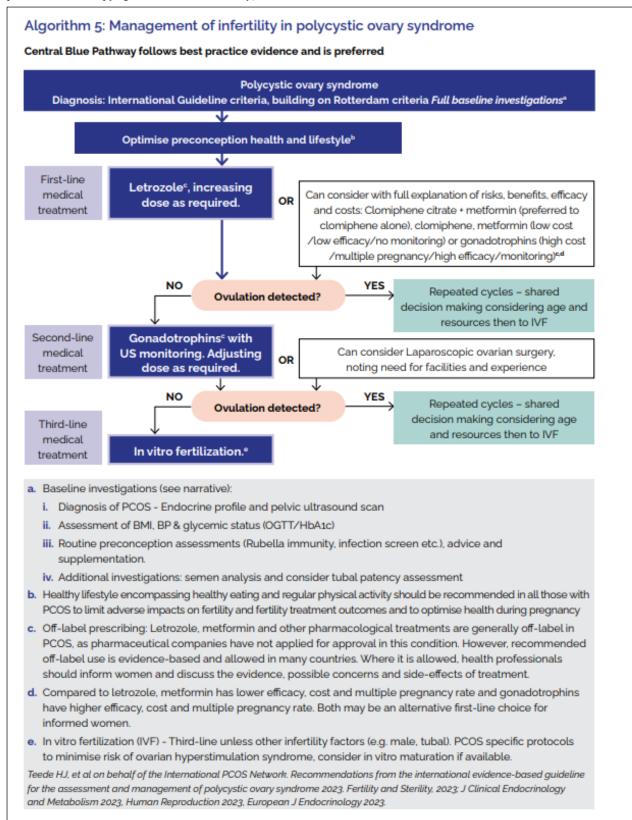


Figure 3: Algorithm for the management of infertility in polycystic ovary syndrome (PCOS) (reproduced with permission with copyright to Monash University)



**Figure 4:** Translation tool example including the top ten tips in polycystic ovary syndrome (PCOS) from the new guidelines (reproduced with permission with copyright to Monash University)

